

#### FOOTPRINT FARM

#### <u>Stats</u>

Est 2013

Starksboro, Vermont

Zone 4

1.5 – 3 acres

Year-round mixed vegetable production, greens heavy

#### **Markets**

CSA ~150 members, April – Dec

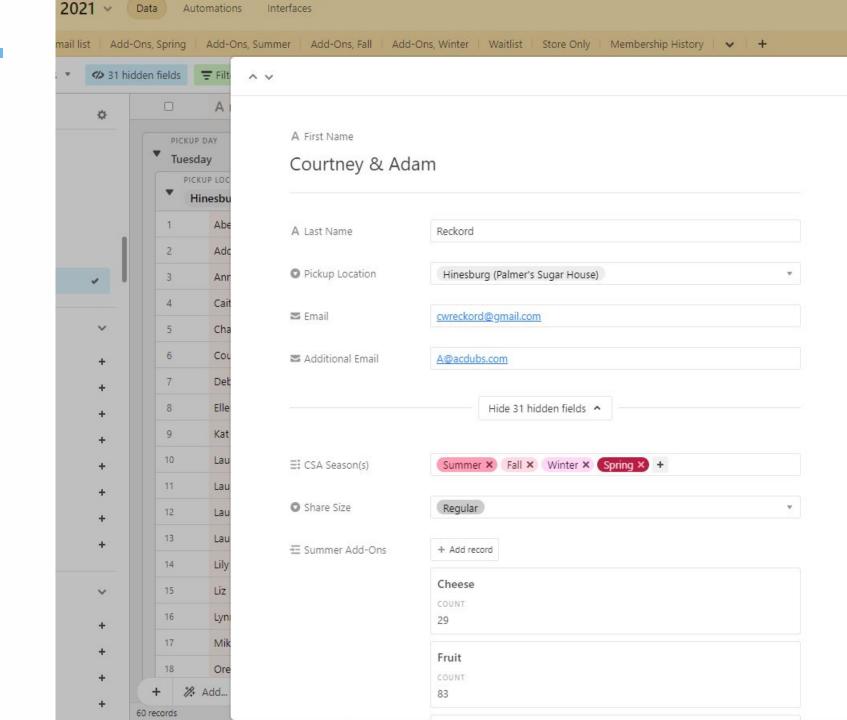
Niche wholesale + some Co-op





#### DATABASE

a <u>systematic</u> collection of data that is stored for <u>easy</u> access, management and updating



#### TODAY'S DISCUSSION

Data collection and storage for future use

#### **Case Studies from our Farm:**

Record Keeping, Budgeting,

Crop Planning, CSA management




#### RECORD KEEPING (DATA COLLECTION)

- Record the data you NEED
  - Obligatory: Taxes, employee info, land/equipment/building records, etc
  - Elective: required by programs or organizations that you opt into. Certifications, grants, elective food safety, etc
  - Voluntary: Cost of production studies, weather tracking, etc

- Record the data in a manner that is EASY and ENJOYABLE (or at least not annoying)
  - Who is doing the recording
  - What information is needed
  - Where does the action/data happen
  - Why is it important
  - When does the data happen
  - How will the data get recorded

#### FULL SPECTRUM DATABASES ARE SUPER SEXY

- Super sexy crop planning example: Tend
- Full spectrum services: planning, recording, task management, inventory, selling
- Usable on desktop or mobile with multiple users
- Apparently I'm the only one
  - Rural internet and cell service
  - •We needed to input more info than we felt was necessary with the time we had



#### DATA PHILOSOPHY ON OUR FARM

- Keep data in the lowest and easiest technology possible
  - Who will be looking at it, and how often
  - Will it need to be manipulated in the future

Pen & Paper

Spreadsheet

Database

- Our farm's preferred technologies:
  - Powerful off-season planning
  - Easy in-season adjustment
  - Paper in-season recording
    - Easy to read
  - Lowest technology to meet those needs



#### RECORD KEEPING

## **Lowest Technology Photographs**

- CSA shares
- Bins headed to farmers market
- Whiteboard with packing numbers

Get fancy and make a folder for all your xyz photos

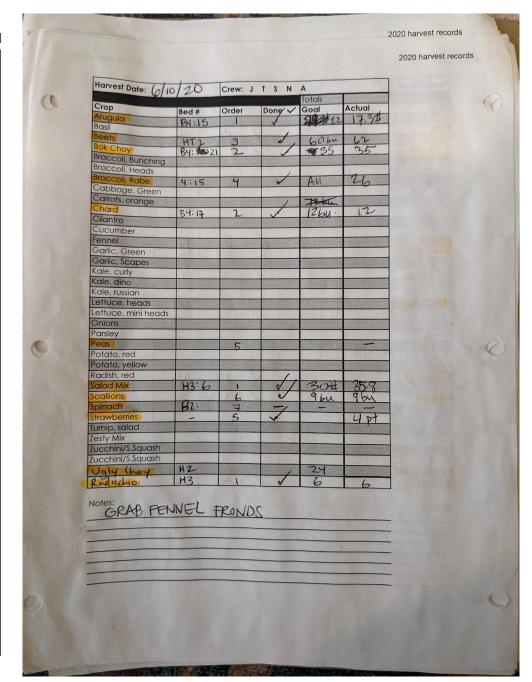




#### RECORD KEEPING

**Basic Technology**Pen and Paper

Harvest records





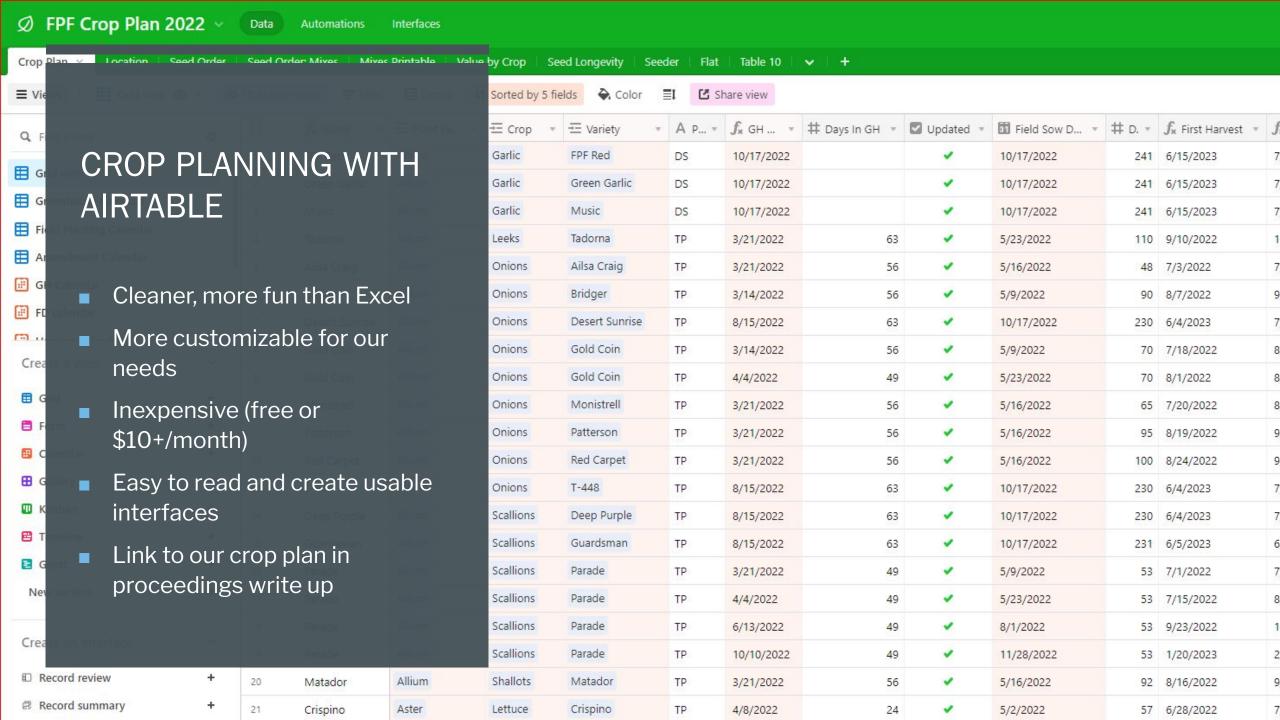
## FINANCIAL RECORDS

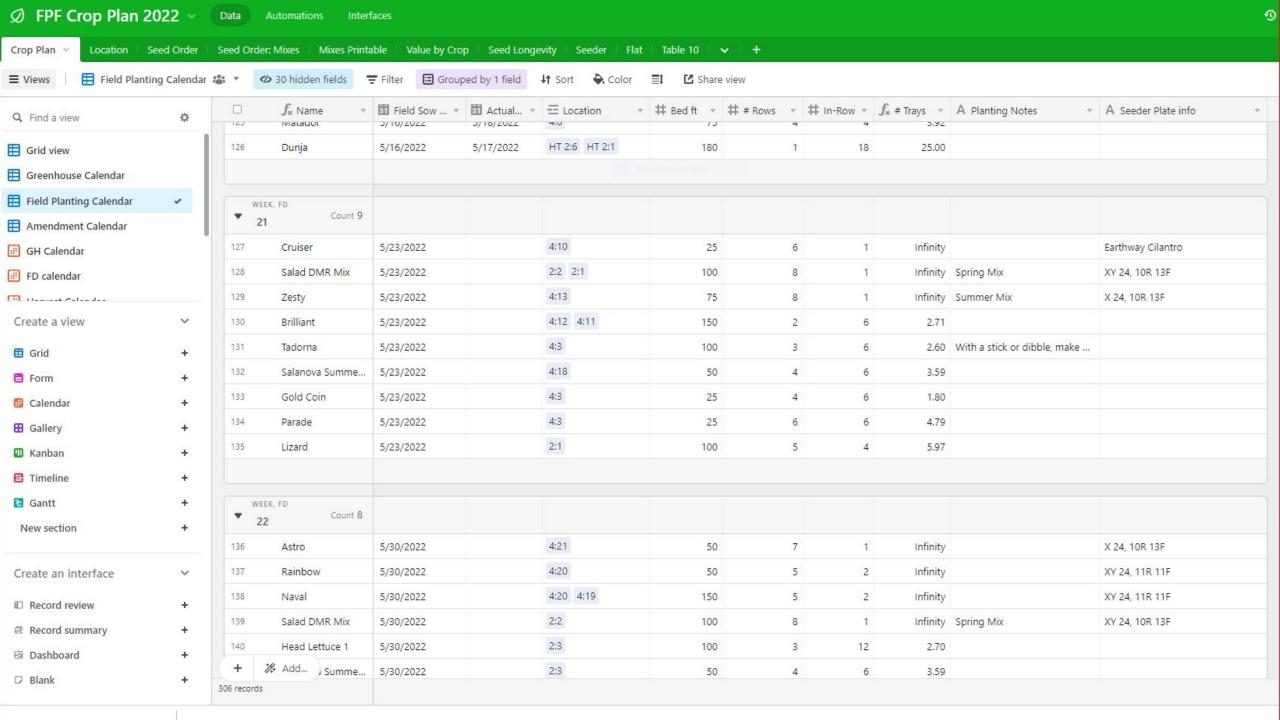
- Obligatory (taxes) □ A more powerful tool
- Quickbooks as a database
  - Recorded financial information.
  - Stored for future use
  - Easy access for you and whoever else needs to use it
  - Also contains year to year information about customers, expenses, employees etc that you can use to inform future business decisions
- Online vs Desktop
  - Make it easy for those who use it most often
- Budgeting
  - Quickbooks tool isn't awesome for a farm's cash flow
  - Powerful excel workbook custom designed by a bookkeeper/CPA

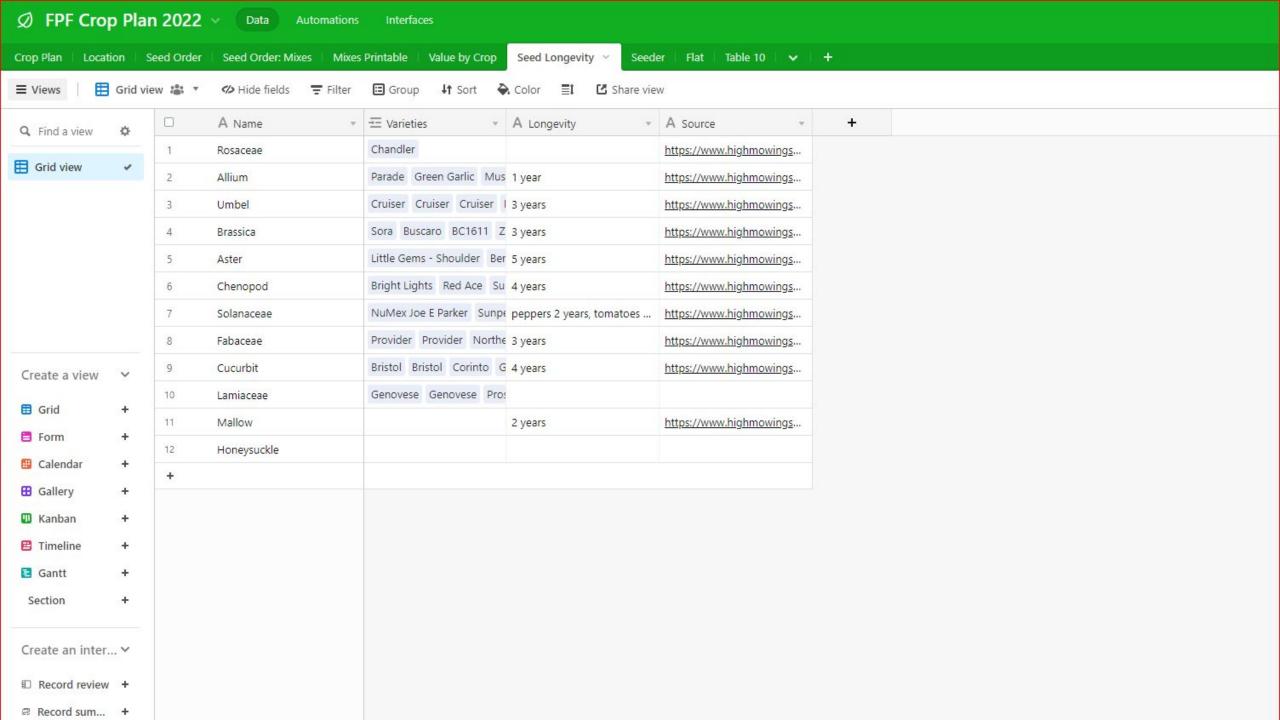




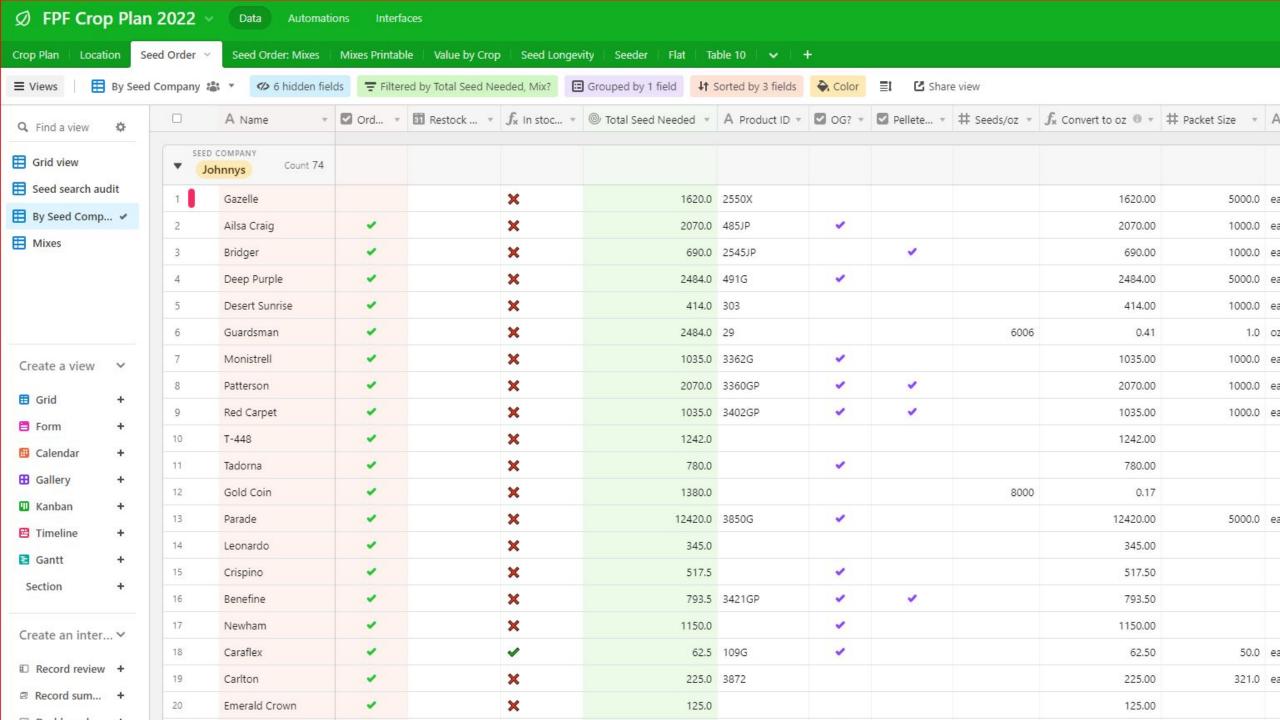
	E	F	G	Н	l l	J	K	L	М	N	0	P Q	R	S
	9)	\ <u>\</u>		Days In Gr	ouse			/4 /		/		/ /.	Spaine Unit	
	Planting Me	Harvest Stage	GH Som Date	/.	Field Som Date		Haruest V	indo	St	Planting Armour		In Row Spacing	Spacing Pe	Bet Me
	tire	STEE	COM	Ing	SOM	/,	ST	First Harvest	125tHarvest	tire h	Location	CH SP	50 200	Tat loc tipe
-	Plant -	Ham	CH -1	Day	Fido -	DIM	Ham	FIRE	125t	Plant	100 -	In RU - In RU	ROW	Flat!
, Fusion	TP	Full-Size	4/29/2019	21	5/20/2019	40	14	6/29/2019	7/13/2019	50	3: 23	12 in	4	PPT 6" (evo)
3.64	TP		4/29/2019	28	5/27/2019	90	35	8/25/2019	9/29/2019	160	5: 11	24 in	2	72
	TP	Full-Size	4/29/2019	28	5/27/2019	56	28	7/22/2019	8/19/2019	100	5: 10,11	6 in	3	72
	TP	Full-Size	4/29/2019	14	5/13/2019	35	14	6/17/2019	7/1/2019	145	3: 27	4 in	5	PPT 4"
ř.	TP	Full-Size	5/6/2019	21	5/27/2019	42	14	7/8/2019	7/22/2019	50	5: 13	6 in	4	PPT 6"
, Fusion	TP	Full-Size	5/6/2019	21	5/27/2019	42	14	7/8/2019	7/22/2019	50	5: 14	12 in	4	PPT 6" (evo)
	TP		5/6/2019	28	6/3/2019	50	21	7/23/2019	8/13/2019	50	5: 16	8 in	3	
	TP		5/6/2019	42	6/17/2019	42	150	7/29/2019	12/26/2019	50	4: 6	8 in	4	288
ř.	TP	Full-Size	5/13/2019	21	6/3/2019	40	14	7/13/2019	7/27/2019	50	5: 9	6 in	4	PPT 6"
, Fusion	TP	Full-Size	5/13/2019	21	6/3/2019	42	14	7/15/2019	7/29/2019	75	4: 1	12 in	4	PPT 6" (evo)
	TP		5/13/2019	28	6/10/2019	42	28	7/22/2019	8/19/2019	100	4: 7	18 in	2	1 2 2
	TP	Baby Leaf	5/13/2019	14	5/27/2019	35	14	7/1/2019	7/15/2019	130	3: 30	8 in	5	
	TP	186	5/13/2019	21	6/3/2019	42	28	7/15/2019	8/12/2019	140	5: 16	12 in	1	six packs
	TP		5/13/2019	21	6/3/2019	76	24	8/18/2019	9/11/2019	100	5: 19-23	18 in	1	six packs
	TP		5/13/2019	21	6/3/2019	95	24	9/6/2019	9/30/2019	100	5: 19-22	30 in	1	six packs
	TP		5/13/2019	21	6/3/2019	100	22	9/11/2019	10/3/2019	300	5: 19-23	30 in	1	six packs
	TP		5/13/2019	21	6/3/2019	110	8	9/21/2019	9/29/2019	100	5: 19-22	30 in	1	six packs
	TP		5/13/2019	21	6/3/2019	100	28	9/11/2019	10/9/2019	70	5: 19-21,2	30 in	1	six packs
ra e	TP	Full-Size	5/20/2019	21	6/10/2019	40	14	7/20/2019	8/3/2019	50	4: 2	6 in	4	PPT 6"
, Fusion	TP	Full-Size	5/20/2019	21	6/10/2019	42	14	7/22/2019	8/5/2019	75	4: 2	12 in	4	PPT 6" (evo)
	TP		5/20/2019	28	6/17/2019	50	21	8/6/2019	8/27/2019	50	4: 6	8 in	3	5 A-22 A3 A
(8)	TP	Full-Size	5/27/2019	21	6/17/2019	40	14	7/27/2019	8/10/2019	50	4: 5	6 in	4	PPT 6"
, Starfighter	TP	Full-Size	5/27/2019	21	6/17/2019	42	14	7/29/2019	8/12/2019	75	4: 4	12 in	4	PPT 6" (evo)
	<del>TP</del>	Head	5/27/2019	28	6/24/2019	63	14	8/26/2019	9/9/2019	100	4 <del>: 7</del>	18 in	2	<del>72</del>
	TP		5/27/2019	28	6/24/2019	73	14	9/5/2019	9/19/2019	100	4: 7	18 in	2	72
	TP	Full-Size	5/27/2019	28	6/24/2019	28	30	7/22/2019	8/21/2019	100	4: 3	12 in	2	72
	TP	Full-Size	5/27/2019	28	6/24/2019	28	42	7/22/2019	9/2/2019	150	4: 4	12 in	2	72
	TP	Full-Size	5/27/2019	28	6/24/2019	56	28	8/19/2019	9/16/2019	100	4: 9	6 in	3	72
	TP		5/31/2019	17	6/17/2019	35	35	7/22/2019	8/26/2019	100	5: 17	18 in	1	six packs
	TP		5/31/2019	17	6/17/2019	35	35	7/22/2019	8/26/2019		5: 17	18 in	1	six packs
6	TP	Full-Size	6/3/2019	21	6/24/2019	40	14	8/3/2019	8/17/2019	50	3: 11	6 in	4	PPT 6"

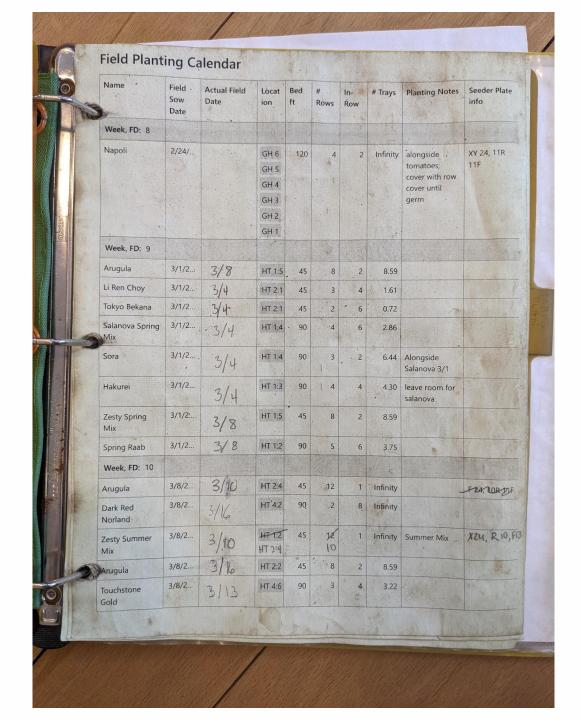






	2022	V Data Automations	Interfaces								
Crop Plan Location Se	ed Order	Seed Order: Mixes   Mi	xes Printable   Val	lue by Crop   Seed Longevity	Seeder	Flat Table 10	)   <b>v</b>   +				
■ Views ■ Grid view	N :00 Y		☐ Group ↓↑	Sort ♣ Color ≣I 🖸	Share view						
Q Find a view 🌣		A Name 🔻	₹ Planned ▼	≣∛ Seed Company ▼	☑ Mix? ▼	Pelleted? •	◎ Total Seed Nee ▼	# Seeds/oz *	$f_{\mathrm{x}}$ Convert t 0 $ ilde{}$	# Packet Size *	A Packet Unit
	1	Chandler	Chandler	Nourse			990.0		990.00	1.0	
☐ Grid view	2	FPF Red	FPF Red	FPF			600.0		600.00		ea
E Seed search audit	3	Music	Music	FPF			2700.0		2700.00		
By Seed Company	4	Russian Red		FPF			0.0		0.00		
Mixes	5	Bridger	Bridger	Johnnys		V	690.0		690.00	1000.0	ea
	6	Evergreen Hardy White					0.0		0.00		
	7	Napoli	Napoli Napoli	High Mowing			32040.0		32040.00	25000.0	ea
	8	Red Russian		Johnnys			0.0	8900	0.00	1.0	OZ OZ
Create a view 💙	9	Zesty	Zesty Zesty Ze	Johnnys	-		189255.8		189255.76		
The Mark Sandahara	10	Li Ren Choi					0.0		0.00		
⊞ Grid +	11	Tokyo Bekana	Tokyo Bekana	Johnnys			225.0		225.00	250.0	ea
⊟ Form +	12	Carlton	Carlton	Johnnys			225.0		225.00	321.0	ea
	13	Red Ace	Red Ace Red Ac	Johnnys			14679.0		14679.00	25000.0	ea
<b>⊞</b> Gallery +	14	Hakurei	Hakurei Hakurei	Johnnys			28908.0	11117	2.60	1.0	OZ
■ Kanban +	15	Sora	Sora Sora Sora	Johnnys			23989.5		23989.50	5000.0	ea
E Timeline +	16	Little Gems - Shoulder	Little Gems - Sho	Johnnys	-		4071.0		4071.00		
<b>፭</b> Gantt +	17	Arugula	Arugula Arugula	Johnnys			116138.1	18200	6.38	4.0	OZ
Section +	18	Spring Raab	Spring Raab Spr	High Mowing			2640.0	17000	0.16	0.5	OZ
	19	Polbig					0.0		0.00		
Create an inter V	20	Abundant Bloomsdale					0.0		0.00		
■ Record review +	21	Black Summer	Black Summer B	Johnnys			2089.2		2089.20	1000.0	ea
Record sum +	22	D'Avignon					0.0		0.00		



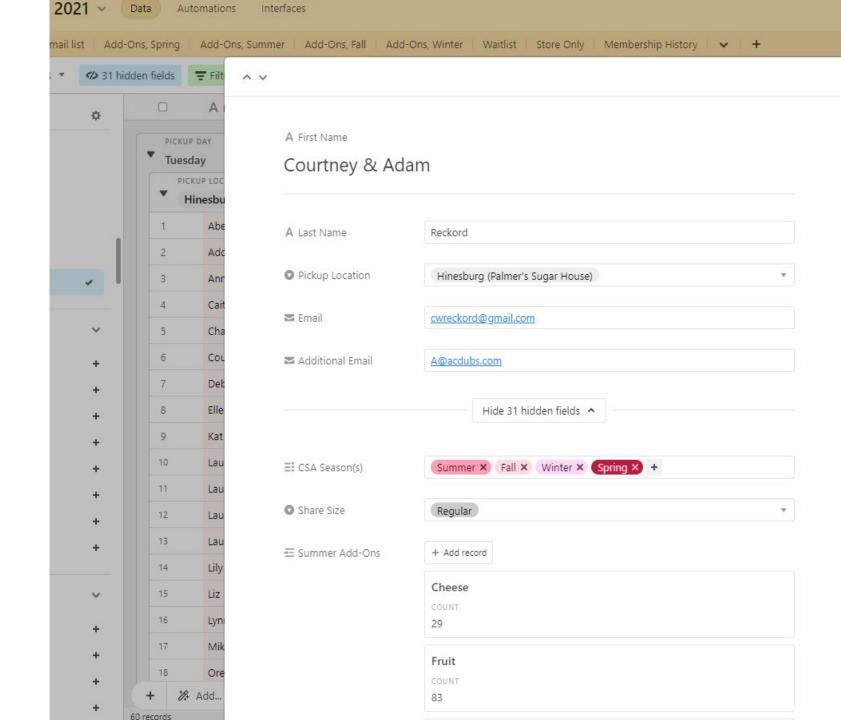


- Sorted and printed easily from Airtable
- Only print most important information
- Write in the Rain paper
- Necessary tools in pouch in binder
- Actuals are input to Airtable at the end of the year, paper is tossed



### CSA CUSTOMER TRACKING + AIRTABLE

- LOVE as a database for historical and bio data
- Too complicated to track complex CSA signups
- Redundancy in sign up and invoicing
  - 220 sign ups, avg 30-60 min admin time per customer = 100-200 hours times \$25/hr = \$5,000



# GROWNBY CSA MANAGEMENT & ONLINE SALES

- Online CSA signups, management
- Online store for weekly sales
- Price is about 5% per transaction
  - 2022 about \$5,000 for CSA shares
- Does not easily export data for retention or budgeting related purposes
  - Working on integrations

Growner Dashboard

Starksboro, VT ★★★★ (11) ♥ (212)

Share Farm Contact Farm





#### BONUS: OTHER AIRTABLE APPLICATIONS THAT WE'VE BUILT

- Amendment calculator
- Cover crop toolbox
- Employee time sheet
- Pork share sign ups
- Layer hen data tracking
- Irrigation log